January 2023

# Metuchen Borough Market Insights

# Metuchen Borough

JANUARY 2023

UNDER CONTRACT

UNITS SOLD

\$577K

Total **Properties**  Price

Median Price

Total **Properties** 

Average Price

Median Price

100%

Jan 2022

Change From Jan 2022

Change From Jan 2022

Change From Jan 2022

Jan 2022

Decrease From Decrease From Jan 2022

## **Property Statistics**

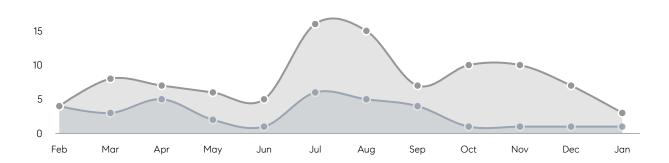
		Jan 2023	Jan 2022	% Change
Overall	AVERAGE DOM	-	32	-
	% OF ASKING PRICE	-	107%	
	AVERAGE SOLD PRICE	-	\$578,300	-
	# OF CONTRACTS	2	1	100.0%
	NEW LISTINGS	2	1	100%
Houses	AVERAGE DOM	-	32	-
	% OF ASKING PRICE	-	107%	
	AVERAGE SOLD PRICE	-	\$578,300	-
	# OF CONTRACTS	1	1	0%
	NEW LISTINGS	1	1	0%
Condo/Co-op/TH	AVERAGE DOM	-	-	-
	% OF ASKING PRICE	-	-	
	AVERAGE SOLD PRICE	-	-	-
	# OF CONTRACTS	1	0	0%
	NEW LISTINGS	1	0	0%

# Metuchen Borough

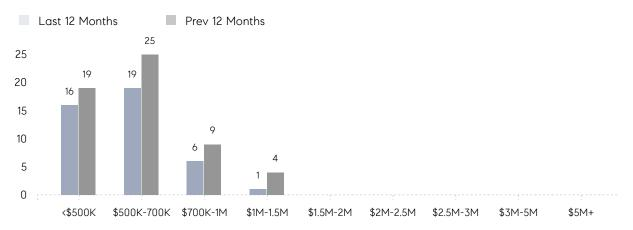
JANUARY 2023

### Monthly Inventory

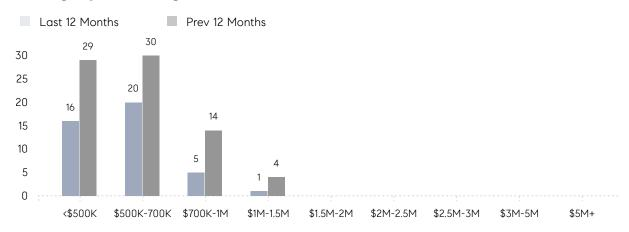




### Contracts By Price Range



### Listings By Price Range



# COMPASS



Compass makes no representations or warranties, express or implied, with respect to future market conditions or prices of residential product at the time the subject property or any competitive property is complete and ready for occupancy or with respect to any report, study, finding, recommendation or other information provided by Compass herein. Moreover, no warranty, express or implied, is made or should be assumed regarding the accuracy, adequacy, completeness, legality, reliability, merchantability or fitness for a particular purpose of any information, in part or whole, contained herein. All material is presented with the understanding that Compass shall not be deemed to provide legal, accounting or other professional services. This is not intended to solicit the purchase or sale of any property. Any and all such warranties are hereby expressly disclaimed. Equal Housing Opportunity.

© Compass. All Rights Reserved. This information may not be copied, used or distributed without Compass' consent.